

Mortise Lock Exit Device (Double Cylinder)

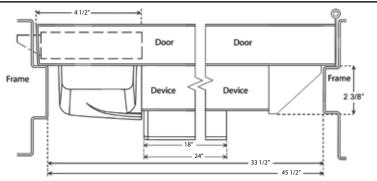
The 3010D Double Cylinder Mortise Exit Device includes an indicator on the inside of the door that allows quick visual identification of the lockout status of the outside trim. This feature is desirable for lockdown or active shooter situations. This super heavy duty exit device can be used on fire exits and is easily installed with our patented mounting plate and strike locator system.

Benefits		
 Gives ability to lock outside lever trim from the inside, protecting people and property inside from 	 Minimal door prep saves time and money Outside trims are easily changed or re-keyed without removing device from door Fast and easy installation saves time and money 	 Tough and durable design for years of trouble-free service in high-use, high-abuse environments
 • Heavy duty angled end cap deflects damage away from device 		 Patented mounting plate and strike locator replaces paper templates
 Allows quick indication of the outside lever lock status 		• Easy retrofit to other manufacturers
Features		
 3/4" Projection Stainless Steel latch bolt 	 All exposed surfaces are finished over stainless steel with PVD, an environmentally-friendly finishing process 	 Visual indicator shows locked or unlocked status on inside of door
 Anti-friction, deadlocking, latch bolt 		 Always indicates whether lever is unlocked or locked
• Handed, field sizeable	• 1/8 turn hex or cylinder dogging	• Available in the Advantex 10 and 30 Series
Mechanical Options		
• F - 3-Hour Fire Rated	92 Double Door Short Open	 SLR - Silencer EC1 - Heavy duty angled end cap (Std.)
• AM - Anti-Microbial Coating	Back Strike	
• CD - Cylinder Dogging	• 93 - Double Door Long Open Back Strike	
• HD - Hex Dogging (Std.)		• EC2 - Flush end cap
• LD - Less Dogging	• 24 - Fits 24" Door Width	For full list of available mechanical
• 90 ANSI Strike (Std.)	• 30 - Fits 30" Door Width	options, see 30 Series How To Order
• 91 ANSI Flat Lip Strike	 36 - Fits 36" Door Width (Std.) 48 - Fits 48" Door Width 	page
Electrical Options		
• Exit Alarm (EA)	• Request to Exit (EX)	Refer to Electrified Options section for more information
Electric Dogging (ED)	 Request to Exit for High Voltage (EXV) 	
Electric Latch Potraction (EP)	()	

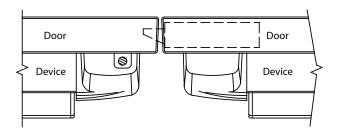
• Electric Latch Retraction (ER)

A Century of Security 1923-2023

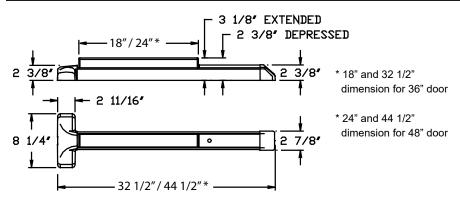
1



Double Door with Mortise and Vertical Rod



Dimensions



Listings and Approvals



UL Listed Panic Hardware



UL Listed Fire Exit Hardware for 3 hours, maximum 4'x10' single doors and 8'x10' pairs of doors combined with Surface Vertical Rod



Meets ADA requirements



ANSI/BHMA certified A156.3

For detailed fire listings, visit www.detex.com/PROVEN



A O



UBC 97, Standard 7-2 and UL10B/UL10C for positive pressure





Safety

California State Fire Marshall

Meets NFPA 80 & 101 for Life



Detex Corporation 302 Detex Drive New Braunfels, Texas 78130-3045 USA PH. (830) 629-2900 (800) 729-3839 FAX (800) 653-3839 http://www.detex.com USA Sales: marketing@detex.com International Sales: export@detex.com

Accessories

- SN1 Sex Nut Kit (2 per package)
- GB16 Glass Bead Kit

Technical Information

- Door Types Wood, Hollow Metal, Fiberglass or Aluminum
- Door Thickness Fits standard 1-3/4" - 2-1/4" doors (for other door thicknesses contact factory)
- Minimum Stile 4-3/4"
- Machine and Self-Drilling Screws (Std.)
- Optional Sex Nuts for wood or composite doors
- Security Torx screws available

Finishes

605 / US3	Polished Brass
606 / US4	Brushed Brass
611 / US9	Polished Bronze
612 / US10	Brushed Bronze
613 / US10B	Oil Rubbed Bronze
628 / US28	Aluminum Satin
629 / US32	Polished Stainless
	Steel
630 / US32D	Brushed Stainless
	Steel
693 / SPBLK	Black, Painted
695 / SP 313	Dark Bronze, Painted

Detex Limited Warranty

10 Year Mechanical/3 Year Electrical Limited Manufacturer's Warranty

A Cancer & Reproductive Harm - www.detex.com/prop65