

80 SERIES 81 SERIES (Top Rod Only)


Concealed Vertical Rod Device - Wide Stile Hollow Metal Door

Designed to enhance the architectural aesthetics of any décor, the 80 and 81 Series **concealed vertical rod exit device** is also super-heavy-duty **panic and fire exit hardware** for use on all types of hollow metal doors without a mullion. The patented mounting plate system ensures the easiest and most accurate installation of panic hardware available.

Note: For Top Rod Only -Specify 81 Series

Also Available:

60/61 CVR Narrow Stile Alum. Door 62/63 CVR Narrow Stile H.M. Door 70/71 CVR Wide Stile Wood Door 82/83 CVR Wide Stile Alum. Door



Benefits

- Tough and durable design for years of trouble-free service in high-use, high-abuse environments
- Minimal door prep saves time and money
- Fast and easy installation saves time and money
- Heavy duty angled end cap deflects damage away from device
- Except for 03WSV, outside trims are easily changed or rekeyed without removing device from door

Тор

Strike

Top

Features

- 6-position multi-step action in top latch keeps top and bottom bolts retracted until door closes and provides more consistent re-latching and security to door
- Patented deadlocking of top (80 and 81 Series) and bottom bolt (80 Series) assemblies
- Top strike both secures the door and re-engages the latchbolts
- Top strike fully adjustable both vertically and to accommodate a variety of varying weather strip thicknesses
- 1/8 turn dogging

- Rods are easily adjustable with rods installed in door
- · Handed field reversible
- · Field sizeable
- Durable steel bottom drop bolt (80 Series)

Mechanical Options

- F 3-Hour Fire Rating without astragal up to 10 foot (steel) door
- •AM Anti-Microbial Coating
- HD Hex Dogging (Std.)
- CD Cylinder Dogging
- SLR Silencer

- 24 Fits 24" Door Width
- 30 Fits 30" Door Width
- 36 Fits 36" Door Width (Std.)
- 48 Fits 48" Door Width
- EC1 Heavy duty angled end cap (standard on 630, 606, 612, 613, 605, 611 & 629 finishes only)
- EC2 Flush end cap (standard on 628, 693 & 695 finishes only), specify when used on 2" - 3-1/2" stiles

For full list of available mechanical options, see 80 Series How To Order page

Electrical Options

- Exit Alarm (EA)
- Electric Dogging (ED)
- Delayed Egress Self-Contained (EE)
- Request to Exit (EX)
- Request to Exit for High Voltage (EXV)
- Electric Delayed Egress with Latch Retraction (EE ER)
- Electric Latch Retraction (ER)

Refer to Electrified Options section for more information

Accessories

- SSK4 Security Torx Screw Kit
- Trim Functions (see Outside Trims)



Technical Information

- Door Types Hollow Metal
- Door Thickness Fits standard 1-3/4" - 2-1/4" (for other door thicknesses contact factory)
- Minimum Stile 5"

- Fasteners Machine and Self-Drilling Screws standard
- Rail is heavy ribbed aluminum extrusion

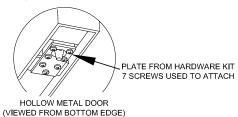
693 / SPBLK Black, painted 695 / SP313 Dark Bronze, painted

Finishes

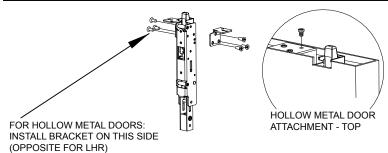
605 / US3	Polished Brass	628 / US28	Satin Aluminum
606 / US4	Brushed Brass		Polished Stainless
		029 / 0332	
611 / US9	Polished Bronze		Steel
612 / US10	Brushed Bronze	630 / US32D	Brushed Stainless
613 / US10B	Oil Rubbed Bronze		Steel

Bottom Latch Installation for 80 Series Only

Note: Bottom bracket may slide up on rod during assembly. It may be necessary to pull it towards bottom edge of door with a simple wire hook.

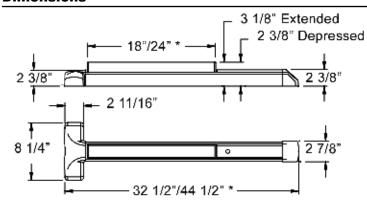


Top Latch Installation for 80 & 81 Series



FOR **FIRE RATED** HOLLOW METAL DOORS: INSTALL BRACKETS ON BOTH SIDES

Dimensions



- * 18" and 32 1/2" dimension for 36" door
- * 24" and 44 1/2" dimension for 48" door

Detex Limited Warranty

10 Year Mechanical/3 year Electrical Limited Manufacturer's Warranty

Listings and Approvals



UL Listed Panic Hardware



UL Listed Fire Exit Hardware for 3 hours, maximum 8'x10' pairs of doors



UBC 97, Standard 7-2 and UL10B/UL10C for positive pressure



ANSI/BHMA certified A156.3





Meets NFPA 80 & 101 for Life Safety

For detailed fire listings, visit www.detex.com/PROVEN



Cancer & Reproductive Harm - www.detex.com/prop65



Detex Corporation 302 Detex Drive New Braunfels, Texas 78130-3045 USA PH. (830) 629-2900 (800) 729-3839 FAX (800) 653-3839 http://www.detex.com

http://www.detex.com USA Sales:

marketing@detex.com International Sales: export@detex.com